





Includes 2 Games: Dogz® 5 & Catz® 5!



UBISOFT™

WARRANTY

Ubisoft warrants to the original purchaser of its products that the products will be free from defects in materials and workmanship for a period of ninety (90) days from the date of purchase. Ubisoft products are sold "as is," without any expressed or implied warranties of any kind, and Ubisoft is not liable for any losses or damages of any kind resulting from use of its products. Ubisoft agrees for a period of ninety (90) days to either replace defective product free of charge provided you return the defective item with dated proof of purchase to the store from which the product was originally purchased or repair or replace the defective product at its option free of charge, when accompanied with a proof of purchase and sent to our offices postage prepaid. This warranty is not applicable to normal wear and tear, and shall be void if the defect in the product is found to be as a result of abuse, unreasonable use, mistreatment, or neglect of the product.

Limitations: This warranty is in lieu of all other warranties and no other representations or claims of any nature shall be binding on, or obligate Ubisoft. Any implied warranties applicable to Ubisoft products, including warranties of merchantability and fitness for a particular purpose, are limited to the ninety (90) day period described above. In no event will Ubisoft be liable for any special, incidental, or consequential damages resulting from possession, use, or malfunction of Ubisoft products. Some states do not allow limitations as to how long an implied warranty lasts and/or exclusions or limitations of incidental or consequential damages. So the above limitations and/or exclusions of liability may not apply to you. This warranty gives you specific rights, and you may also have other rights that vary from state to state.

Notice: Ubisoft reserves the right to make improvements in its products at any time and without notice.

Refunds: Ubisoft cannot provide refunds or otherwise process returns for credit of any kind other than an identical product replacement. Any product refund request must occur at the place of purchase, as the individual retail outlets set their own refund policy. This policy covers identical product replacements only.

Product/Documentation Replacements: Please contact a Ubisoft Technical Support Representative directly before sending your product to us. In many cases, a replacement is not the best solution. Our Support Representatives will help you determine if a replacement is necessary or available. You will need to first acquire an RMA (Return Materials Authorization) number to process your return or replacement. Without an RMA number from a Support Representative, your replacement request will not be processed.

If we determine a return or replacement is necessary:

Within the 90-Day Warranty Period: Please return the product (media only) along with a copy of the original sales receipt, showing the date of purchase, a brief description of the difficulty you are experiencing including your name, address (no PO boxes) and phone number to the address below. If the product was damaged through misuse or accident (cracks, scratches), or if you do not have a dated sales receipt, then this 90-day warranty is rendered void and you will need to follow the instructions for returns after the 90-day warranty period.

After the 90-Day Warranty Period: Please return the product (media only) along with a check or money order for the amount corresponding to your product (see replacement fees below) made payable to Ubisoft, a brief description of the difficulty you are experiencing, including your name, address (no PO boxes), RMA number, and phone number to the address below.

Replacement Fees: Our most recent replacement fee schedule is available online. Please visit <http://support.ubi.com> for an updated price list.

Warranty Address and Contact Information

Phone: 919-460-9778

Hours: 9am-9pm (EST), M-F

Address: Ubisoft Support • 3200 Gateway Centre Blvd. • Suite 100 • Morrisville, NC 27560

Please use a traceable delivery method when sending products to Ubisoft.

To order Ubisoft products in the United States, please call toll free 888-824-7038.

Table of Contents

Installation	2
--------------------	---

CATZ®

Welcome to Catz!	3
Getting Started	4
Catz Care	4
Play with Your Catz	5
Mini Games	6
Playscenes	7
Create Your Own Playscenes	7
Create Your Own Carrying Case	8
Catz Families	8
www.petz.com	9
Tips	9

DOGZ®

Welcome to Dogz!	11
Getting Started	12
Dogz Care	12
Play with Your Dogz	13
Mini Games	14
Playscenes	15
Create Your Own Playscenes	15
Create Your Own Carrying Case	16
Dogz Families	16
www.petz.com	17
Tips	17

Warranty	inside front cover
----------------	--------------------

Technical Support	inside back cover
-------------------------	-------------------

System Requirements

Supported OS: Windows® 98/2000/ME/XP (only)

Processor: Pentium® II 400 MHz or higher
(Pentium III 800 MHz recommended)

RAM: 128 MB (256 MB for Windows XP)

Video Card: 4 MB DirectX® 8.1 compliant
(16 MB DirectX 8.1 compliant recommended)

Sound Card: DirectX 8.1 compliant

DirectX Version: DirectX 8.1 (included on disc)

CD-ROM: Required

Hard Drive Space: 600 MB or more (800 MB recommended)

Other: Internet connection recommended but not required

NOTICE: This game contains technology intended to prevent copying that may conflict with some CD-RW, DVD-RW, and virtual drives.

Installing Petz®

To install Catz®, insert the game disc into your CD drive. If you have enabled the Autorun option, the game installation will start automatically. Otherwise, double-click on the CD-ROM icon in the My Computer menu. Find setup.exe in the list of files and folders and double-click on it to start the installation process. Follow the installation wizard guide to successfully install the game on your computer.


To install Dogz®, just follow the same instructions. Now your Catz and Dogz can play together!

Uninstalling Petz

To uninstall the game, click on the game uninstall icon in the Start menu. Follow the uninstallation wizard guide to successfully uninstall the game from your computer.

What Are Catz?

Catz are virtual Petz that live on your computer. Catz scamper across your desktop, play in their home Playscenes, travel and explore far-away Playscenes, and frolic in Playscenes that you make especially for them. Breed them, play with them, feed them, and love them! You can adopt as many Catz as you want - as long as you take care of them all!



Check out www.petz.com for the latest Petz info!!

And don't forget, your Catz and Dogz can play together!
More breedz, more Toyz, more fun!

Getting Started

Catz 5 comes with 15 breedz of Catz. Different breedz have different personalities, but every Catz is unique! Every Catz has individual likes and dislikes.



Left-click with your mouse and hold the button down to pet Catz and pick up Toyz. Right-click and hold the button down over a Catz to pick it up and carry it. Double left-click to call your Catz over to you. Left-click on the Pick a Pet

button on the Adoption Center to see all the different breedz of Catz. Once you find that special Catz, you can adopt it by clicking on Adopt Now. Use your Supply Case to carry Toyz and supplies. To visit Playscenes, select Go To. Click Pick to choose which Catz to play with and take pictures of, and to view your Catz's Petz Profiles. Put your Catz in front of the Petz door to put them away. Remember to only adopt as many Catz as you can care for ... neglected Catz will run away.



Catz also need regular play and exercise - especially if they eat too much. Catz can become overweight.

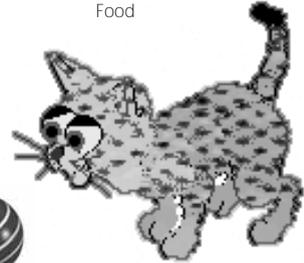
And, don't forget to give them tasty Treatz when they've been good and to discourage naughty behaviors with a squirt from the Squirt Bottle. You can hold Treatz above, below, or to the sides of your Catz and give your hand cursor a little wiggle. Your cursor will give a little whistle and a hand gesture if you do it right, and your Catz will try to do a trick. Repeated rewarding of tricks you like will train your Catz to do them.



Food



Medicine



Ball



Squirt Bottle



Fishy Treatz

Play with Your Catz

Toyz

Your Supply Case comes with an initial assortment of Toyz and supplies for your Catz to get you started. As you go to different Playscenes, you will find more Toyz! When you place these items into your Supply Case, you can then take them anywhere and always have as many as you want!



Scarecrow Doll



Catnip



Magic Box

You can get even more Toyz and items when you win at the Mini Games! There are over 100 Toyz to find and win: Balls, Treatz, and Pillows to relax on. And there are also collectibles from your Catz's travels - Exotic Jewels and Carpets, Doubloons, a Flea Circus, and more.

Catz Care

Necessities

Catz need love and attention, water, food, and regular brushing.

When your Catz get sick, add Medicine to their food or water.



Water

Playscenes

Clothing & Accessories

Dress your Catz in stylish clothing and accessories.



In the Salon, you will find a wardrobe full of clothes and accessories. Left-click on an item you want and drag it from the closet. You can also drag the clothing on and off your Petz, but only when you're in the Salon. If you put paint on your Catz or the mice and want to remove it, you can give them a bath!



Soapy
Sponge

Mini Games



Learn the ancient art of agility from Monkey at the Dojo in the Asian Temple. If you train hard to learn his teachings, he'll reward you!



In the Wild West, a Prairie Dog has moved in and he's challenging you and your Petz to a game of Tic-Tac-Toe! Claim your squares by dropping your Catz onto them when it's your turn.



Mr. Bonez loves music and wants your Catz to help him compose. Get your Catz to touch the colored tiles in the order they light up to receive thank you gifts from Mr. Bonez!



The Magic Book in the Fantasy Castle loves a good game of Rock-Paper-Scissors against the Suit of Armor, but he needs your help to decide among the choices.



A silly Cobra and his horde of Scarab Beetles have infested Arabia! Can you and your Catz catch them all and bring peace to the oasis?

Can you keep your Catz happy? When you feed and play with Catz regularly, take them to their favorite Playscenes, and treat them well, you'll earn a Happy Pet certificate that you can print as proof of your fabulous pet care talents!

With Catz 5, your Catz can frolic in their home Playscenes - such as the Kitchen, Backyard, Salon, and Nursery - or they can travel to the Adventure Playscenes. Go sledding in a Canadian Snow Scene, do tricks under the Big Top in the European Circus Scene, play against a Prairie Dog in the spooky Wild West ghost town, catch Scarab Beetles in an Arabian palace, and discover pirate treasure on a South Seas Island.



Each Playscene comes with its own Toyz. Some Playscenes have more Toyz for you to discover when you return or stay longer.

Each of the five travel scenes has a Catz Host with whom your Catz can play. These Hosts live in the environment and love having guests over!

Create Your Own Playscenes

You can create your own Playscenes for your Catz! Select Editor on the Go To menu and follow the step-by-step Playscene wizard. If you are confused, click on the Help menu bar item and read about the Editor in Online Help.



Have Fun! Create! Take pictures of your home and other favorite places with a digital camera and use the BMP or JPEG for your Playscene background! Take pictures and scan them into your computer - or create your own picture using your favorite paint program!

Create Your Own Carrying Case

www.petz.com

Now you can customize the look of your Carrying Case! Inside your Petz folder on your hard drive is the Skinz folder. Within is a template that you can modify with the paint program of your choice.

Simply keep your art for the buttons restricted to the sizes in the template and everything positioned on the template where you found it. Petz will need your Skinz files to be 24-bit BMP files. (More detailed information is available in the Skinz Instructions document included in the Skinz folder.)

You can create new art for all three states of the Carrying Case as well as for the buttons. However, you cannot change the art of the red door that your Catz come in and out of.

You can change between various Skinz using the File menu.



Catz Families



Perfume

the mood and help Catz fall in love with special Aphrodisiacs such as the Heart Pillow, the Perfume, the Love Potion, the Music Box, and the Heart Candy. Go to the Petz

Profile by clicking on the pink or blue Catz icon on the Carrying Case. Here you can view the statistics of your Catz and see up to eight generations of your Catz's Family Tree.

Petz Profile

Your Catz can have Kittenz! You need to have a female Catz and a male Catz who are in love. You'll know your Catz are in love when they groom each other, follow each other around, and bring each other Toyz and Treatz. You can set



Music Box

Day & Night Cycles

In the General Options menu, you can adjust the frequency of the Night Cycle. Setting it faster than real-time does not mean your Kittenz will grow faster.

How Petz Grow

Each day you run the Petz program, your Petz will grow a bit (until it reaches full size). However, if you leave your program running overnight, this will not automatically happen. You must restart the game each day. Kittenz become Adult Catz in approximately three to four days. Catz do not get old or die. When your Catz have a litter, Newborns become Infants in two to three days. Newborns become Kittenz in seven days.

Petz Publisher

The Petz Publisher wizard walks you through creating your own web page. Choose from many templates, some of which let you share a "live" version of your Catz online with others! See the Petz Player section below for more information.

Petz Web Fun Pack

The Petz Web Fun Pack is chock-full of Petz clip art, animations, backgrounds, and more!



Carousel

Petz Player

With the Petz Player you can play with your Catz and other Catz online. Catz 5 automatically installs the Petz Player on your computer. Go to www.petz.com to play with some Petz online, or you can create your own web page using the Live templates in the Petz Publisher.

Tips!

Pregnancies

Careful! When you cheat with your computer's calendar to speed up the birth of your Kittenz, the mother will become stuck in her pregnancy status. If this happens, there is no way to fix it! Be patient - don't do it!

Toyz

You can bring all the Toyz and objects you find in Catz 5 with you everywhere you go! When you find a new Toyz or win one in a Mini Game, simply drag it to the Toyz Shelves to keep it with you anywhere you go.



Unicorn Plush Toy

Importing Petz

If you have Catz on your computer from earlier versions, you can import them into Catz 5 through the File menu.



Spider Cookie Treatz

Runaways

If any of your Catz run away, they may be found and turned in to the Adoption Center! Check the Message Board next to the building for any notes that your Catz was found. If your Catz runs away, you will only get one more chance to be a good Catz owner. Your Catz depend on you for their care and happiness!

Hexies

Some fans modify the files in the game and offer them for downloading on their fan sites. We think this is cool! In fact, we're flattered. But since Ubisoft did not create this content, installing any modified files not from Ubisoft breaches our warranty and support policies. In other words, if it breaks the game, we cannot help you fix it.

What Are Dogz?

Dogz are virtual Petz that live on your computer. Dogz scamper across your desktop, play in their home Playscenes, travel and explore faraway Playscenes, and frolic in Playscenes that you make especially for them. Breed them, play with them, feed them, and love them! You can adopt as many Dogz as you want - as long as you take care of them all!

Alert, expressive eyes.


Dogz love to be petted.

Tail for balance.

Dogz have a keen sense of smell.

Dogz have fuzzy padded paws for running, digging, and scratching.

Dogz are little when you first adopt them and grow up over time into adult Dogz!



Getting Started

Dogz 5 comes with 15 breedz of Dogz. Different breedz have different personalities, but every Dogz is unique! Every Dogz has individual likes and dislikes.



Left-click with your mouse and hold the button down to pet Dogz and pick up Toyz. Right-click and hold the button down over a Dogz to pick it up and carry it. Double left-click to call your Dogz over to you.

Left-click on the Pick a Pet button on



the Adoption Center to see all the different breedz of Dogz. Once you find that special Dogz, you can adopt it by clicking on Adopt Now. Use your Supply Case to carry Toyz and supplies. To visit Playscenes, select Go To. Click Pick to choose which Dogz to play with and take pictures of, and to view your Dogz's Petz Profiles. Put your Petz in front of the Petz door to put them away. Remember to only adopt as many Dogz as you can care for ... neglected Dogz will run away.

Dogz Care

Necessities

Dogz need love and attention, water, food, and regular brushing. When your Dogz get sick, add Medicine to their food or water.

Dogz also need regular play and exercise - especially if they eat too much. Dogz can become overweight.



Medicine



Water



Food

Don't forget to give them tasty Treatz when they've been good and to discourage naughty behaviors with a squirt from the Squirt Bottle. You can hold Treatz above, below, or to the sides of your Dogz and give your hand cursor a little wiggle. Your cursor will give a little whistle and a hand gesture if you do it right, and your Dogz will try to do a trick. Repeated rewarding of tricks you like will train your Dogz to do them.



Beefy Treatz



Squirt Bottle



Ball



Play with Your Dogz

Toyz

Your Supply Case comes with an initial assortment of Toyz and supplies for your Dogz to get you started. As you go to different Playscenes, you will find more Toyz! When you place these items into your Supply Case, you can then take them anywhere and always have as many as you want!

You can get even more Toyz and items when you win at the Mini Games! There are over 100 Toyz to find and win: Balls, Bonez, Chew Toyz, and Pillows to relax on. And there are also collectibles from your Dogz's travels - Exotic Jewels and Carpets, Doubloons, a Flea Circus, and more.



Scarecrow Doll



Car



Magic Box

Playscenes

Clothing & Accessories

Dress your Dogz in stylish clothing and accessories.



In the Salon, you will find a wardrobe full of clothes and accessories. Left-click on an item you want and drag it from the closet. You can also drag the clothing on and off your Petz, but only when you're in the Salon. If you put paint on your Dogz or the mice and want to remove it, you can give them a bath!



Soapy
Sponge

Mini Games



Learn the ancient art of agility from Monkey at the Dojo in the Asian Temple. If you train hard to learn his teachings, he'll reward you!



In the Wild West, a Prairie Dog has moved in and he's challenging you and your Petz to a game of Tic-Tac-Toe! Claim your squares by dropping your Dogz onto them when it's your turn.



Mr. Bonez loves music and wants your Dogz to help him compose. Get your Dogz to touch the colored tiles in the order they light up to receive thank you gifts from Mr. Bonez!



The Magic Book in the Fantasy Castle loves a good game of Rock-Paper-Scissors against the Suit of Armor, but he needs your help to decide among the choices.



A silly Cobra and his horde of Scarab Beetles have infested Arabia! Can you and your Dogz catch them all and bring peace to the oasis?

Can you keep your Dogz happy? When you feed and play with Dogz regularly, take them to their favorite Playscenes, and treat them well, you'll earn a Happy Pet certificate that you can print as proof of your fabulous pet care talents!

With Dogz 5, your Dogz can frolic in their home Playscenes - such as the Kitchen, Backyard, Salon, and Nursery - or they can travel to the Adventure Playscenes. Go sledding in a Canadian Snow Scene, do tricks under the Big Top in the European Circus Scene, play against a Prairie Dog in the spooky Wild West ghost town, catch Scarab Beetles in an Arabian palace, and discover pirate treasure on a South Seas Island.

Each Playscene comes with its own Toyz. Some Playscenes have more Toyz for you to discover when you return or stay longer.

Each of the five travel scenes has a Dogz Host with whom your Dogz can play. These Hosts live in the environment and love having guests over!



Create Your Own Playscenes

You can create your own Playscenes for your Dogz! Select Editor from the Go To menu and follow the step-by-step Playscene wizard. If you are confused, click on the Help menu bar item and read about the Editor in Online Help.

Have Fun! Create! Take pictures of your home and other favorite places with a digital camera and use the BMP or JPEG for your Playscene background! Take pictures and scan them into your computer - or create your own picture using your favorite paint program!



Create Your Own Carrying Case

www.petz.com

Now you can customize the look of your Carrying Case! Inside your Petz folder on your hard drive is the Skinz folder. Within is a template that you can modify with the paint program of your choice.

Simply keep your art for the buttons restricted to the sizes in the template and everything positioned on the template where you found it. Petz will need your Skinz files to be 24-bit BMP files. (More detailed information is available in the Skinz Instructions document included in the Skinz folder.)

You can create new art for all three states of the Carrying Case as well as for the buttons. However, you cannot change the art of the red door that your Dogz come in and out of.

You can change between various Skinz using the File menu.



Dogz Families



Perfume

Your Dogz can have Puppyz! You need to have a female Dogz and a male Dogz who are in love. You'll know your Dogz are in love when they groom each other, follow each other around,



Music Box

and bring each other Toyz and Treatz. You can set the mood and help Dogz fall in love with special items such as the Heart Pillow, the Perfume, the Love Potion, the Music Box, and the Heart Candy.

Petz Profile

Go to the Petz Profile by clicking on the pink or blue Dogz icon on the Carrying Case. Here you can view the statistics of your Dogz and see up to eight generations of your Dogz's Family Tree.

The Petz website at www.petz.com is a great place to visit and learn all about Catz and Dogz. This is where you'll find out about awesome new Petz products, accessories, and the latest news. And, with the Petz Player (automatically installed with Catz 5 and Dogz 5), you can play with your Petz and other owners' Petz on fan websites!

Check www.petz.com often for all the latest information on the Petz!

Petz Publisher

The Petz Publisher wizard walks you through creating your own web page. Choose from many templates, some of which let you share a "live" version of your Dogz online with others! See the Petz Player section below for more information.

Petz Web Fun Pack

The Petz Web Fun Pack is chock-full of Petz clip art, animations, backgrounds, and more!



Carousel

Petz Player

With the Petz Player you can play with your Dogz and other Dogz online. Dogz 5 automatically installs the Petz Player on your computer. Go to www.petz.com to play with some Petz online, or you can create your own web page using the Live templates in the Petz Publisher.

Tips!

Day & Night Cycles

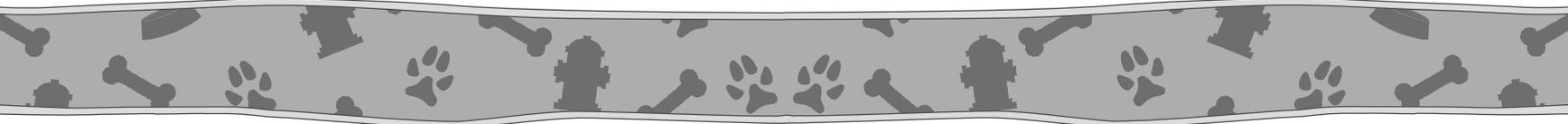
In the General Options menu, you can adjust the frequency of the Night Cycle. Setting it faster than real-time does not mean your Puppyz will grow faster.



Bacon Treatz

How Petz Grow

Each day you run the Petz program, your Petz will grow a bit (until it reaches full size). However, if you leave your program running overnight, this will not automatically happen. You must restart the game each day.



Puppyz become Adult Dogz in approximately three to four days. Dogz do not get old or die. When your Dogz have a litter, Newborns become Infants in two to three days. Newborns become Puppyz in seven days.

Pregnancies

Careful! When you cheat with your computer's calendar to speed up the birth of your Puppyz, the mother will become stuck in her pregnancy status. If this happens, there is no way to fix it! Be patient - don't do it!

Toyz

You can bring all the Toyz and objects you find in Dogz 5 with you everywhere you go! When you find a new Toyz or win one in a Mini Game, simply drag it to the Toyz Shelves to keep it with you anywhere you go.

Importing Petz

If you have Dogz on your computer from earlier versions, you can import them into Dogz 5 through the File menu.



Unicorn Plush Toy



Spider Cookie Treatz

Runaways

If any of your Dogz run away, they may be found and turned in to the Adoption Center! Check the Message Board next to the building for any notes saying that your Dogz was found. If your Dogz runs away, you will only get one more chance to be a good Dogz owner. Your Dogz depend on you for their care and happiness!

Hexies

Some fans modify the files in the game and offer them for downloading on their fan sites. We think this is cool! In fact, we're flattered. But since Ubisoft did not create this content, installing any modified files not from Ubisoft breaches our warranty and support policies. In other words, if it breaks the game, we cannot help you fix it.

Petz®
Proof of Purchase



0 08888 68229 5

© 2002 Ubisoft Entertainment. All Rights Reserved. Petz, Catz, Dogz, Ubisoft and the Ubisoft logo are trademarks of Ubisoft Entertainment in the U.S. and/or in other countries. Developed by Studio Mythos.



TECHNICAL SUPPORT

Before contacting Ubisoft's Technical Support Department, please first read through this manual and the README file (on the game CD). Also browse through our FAQ listings or search our support database at our website, <http://support.ubi.com>. Here you will find the most recently updated information since the game's release.

Also please make sure that your computer meets the minimum system requirements, as our support representatives will be unable to assist customers whose computers do not meet these criteria.

Whenever you contact the Technical Support Department, please include the following information or have it available if you are calling:

- Complete product title (including version number).
- Exact error message reported (if applicable) and a brief description of the problem you're encountering.
- Processor speed and manufacturer.
- Amount of RAM.
- Operating system.
- Video card that you are using and amount of RAM it has.
- Maker and speed of your CD-ROM or DVD-ROM drive.
- Type of sound card you are using.

Support Over the Internet: This is the best way to find answers to common issues seen with our games. Our Frequently Asked Questions list is available 24 hours a day, 7 days a week and contains the most up-to-date Technical Support information available, including patches that can be downloaded free of charge. We update the Support pages on a daily basis, so please check here first for solutions to your problems:

<http://support.ubi.com>.

Contact Us by Webmail: Due to high volumes of spam, viruses, and other non-support-related contacts, we no longer offer support via standard email. However, we do provide something better, webmail. By taking your questions directly through our website, we have completely eliminated all spam contacts. As a result, we are able to respond to your questions much more quickly than we could through standard email. To send us a webmail simply log into our site at <http://support.ubi.com>.

From this site, you will be able to enter the Ubisoft Solution Center, where you can browse through our lists of Frequently Asked Questions (FAQ), search our database of known problems and solutions, and send in a request for personal assistance from a Technical Support representative by using the **Ask a Question** feature on the Frequently Asked Questions page. Most webmail contacts are responded to within two business days.

Contact Us by Phone: You can also contact us by phone by calling **(919) 460-9778** (for our customers in Quebec, we provide French language support at (866) 824-6515). Please note that this number is for technical assistance only. No gameplay hints or tips are given over the Technical Support line. When calling our Technical Support line, please make sure you are in front of your computer and have all of the necessary information listed above at hand.

Be advised that our Technical Support representatives are available to help you **Monday through Friday from 9 am–9 pm Eastern Time** (French language support available from 7 am–4 pm EST).

While we do not charge for technical support, normal long distance charges apply. To avoid long distance charges, or to contact a support representative directly after these hours, please feel free to browse our Frequently Asked Questions lists or to send us a webmail. Webmail questions usually receive a response within two business days.

Contact Us by Standard Mail: If all else fails you can write to us at:
Ubisoft Technical Support • 3200 Gateway Centre Blvd. • Suite 100 • Morrisville, NC 27560

Return Policy: Please do not send any game returns directly to Ubisoft before contacting Technical Support. It is our policy that game returns must be dealt with by the retailer or online site where you purchased the product. If you have a damaged or scratched CD, please visit the FAQ listing for your game and get the latest replacement policy and pricing. We will not accept unsolicited returns/exchanges without prior approval and an RMA (Return Materials Authorization) number from a support representative.

Register online and enjoy the benefits!
Abonnez-vous en ligne dès maintenant et profitez de nombreux avantages !
iRegístrese en línea y goce de los beneficios!

www.ubireg.com

Petz®

- Be in the know – learn in advance of new games via email.
- Receive exclusive savings offers.
- Participate in focus groups – help create new games.
- Get access to full technical support.
- Soyez le/la premier/ère à connaître les nouveaux jeux d'Ubisoft par courriel.
- Recevez en exclusivité des offres promotionnelles.
- Participez à des forums de discussion – aidez nous à créer de nouveaux jeux.
- Accédez à notre service technique.
- Sea el primero en conocer nuestros próximos lanzamientos Ubisoft.
- Reciba en exclusiva nuestras ofertas.
- Participe en nuestros foros de discusión.
- Reciba acceso al soporte técnico.

Complete email address/Courriel/Correo electrónico

First name/Prénom/Nombre

Last name/Nom de famille/Apellido

Address/Adresse postale/Dirección

City/Ville/Ciudad

State/Province/Estado

ZIP/Code postal/Código postal

Country/Pays/País

Date of birth (Month/Day/Year)

Date de naissance (Jours/Mois/Année)

Gender/Sexe/Sexo M F

Fecha de nacimiento (Día/Mes/Año)

Game title purchased/Titre du jeu acheté/Título del videojuego comprado

Game systems you own/Quelle console possédez-vous ?/¿Cuál es su consola?

- PlayStation®2 computer entertainment system PSP™ portable game console Game Boy® Advance PC Nintendo GameCube™ Nintendo DS™ Xbox® video game system

Check if you prefer NOT to receive Ubisoft newsletters or special offers.


Cochez ici si vous ne souhaitez pas recevoir de bulletins de nouvelles électroniques ou d'offres spéciales.

No deseo recibir noticias u ofertas especiales de parte de Ubisoft.
NOTICE: Ubisoft respects the privacy of users. For more information on the Ubisoft Privacy Policy, please visit www.ubi.com.
NB. Ubisoft respecte la vie privée des gens. Pour plus d'informations sur nos politiques, veuillez consulter notre site internet www.ubi.com.

NB. Ubisoft respeta la privacidad de sus usuarios. Para más información visite www.ubi.com.

AVAILABLE NOW

MASTER HISTORY'S GREATEST GAME



- LEARN TO AVOID COSTLY MISTAKES WITH SPECIFIC ADVICE IN BLUNDER ALERT MODE.
- POWERFUL ENOUGH TO TAKE YOUR GAME TO THE GRANDMASTER LEVEL.
- EASY-TO-NAVIGATE INTERFACE WITH A HUGE VARIETY OF 3D SETS AND BOARDS.
- RECEIVE PERSONALIZED INSTRUCTION AT THE CHESSMASTER ACADEMY.
- USE ENCLOSED GLASSES FOR AN ENHANCED 3D VIEW.

WWW.CHESSMASTER.COM



UBISOFT™

Ubisoft, Inc. · 625 Third Street · Third Floor · San Francisco, CA 94107

© 2004 Ubisoft Entertainment. All Rights Reserved. Portions of Chessmaster Academy instructional content © 2004 Joshua Waitzkin. Chessmaster is a registered trademark and Ubisoft, ubi.com, and the Ubisoft logo are trademarks of Ubisoft Entertainment in the U.S. and/or other countries. Software platform legal TM and © IEMA 2003.

Made in the U.S.A.

Play It On
ubi.com™

682295-MNL



FREE 2-DAY SHIPPING!*

Buy online and avoid the lines with **FREE 2-day shipping** from the Ubisoft Store. Enter **2DAYFREE** at checkout! Spend your time playing this game, while we deliver the next one, shipped **FREE!**

*To redeem this coupon, go to <http://store.ubi.com> and enter Coupon Code **2DAYFREE** at checkout. Offer expires July 31, 2005. Offer applies to your next purchase at the Ubisoft Store. Products subject to availability. May not be combined with any other promotional offers or discounts, applied to previous orders, substituted, exchanged, sold, or redeemed for cash or other goods or services. Limit one per customer. Offer valid on orders with U.S. shipping destinations only. Offer only available at <http://store.ubi.com>.